







# MIDDLE SCHOOL ZOMBIE OUTBREAK









# GOGDAD MEDDA:





### Join Our Newsletter:


Get Access to Free Classroom Resources. Sign Up HERE



# DESEGN GREDEGS:

Fonts: Bunny on a Cloud

Graphics: Creative Fabrica, Midjourney



# DBBBGGBONS

Unscramble the letters bek		ctly in the boxes to t
right. Then, use the gra	y-shaded boxes to rev	ed the secret word.
GBLOINW		
KOEYHC		
SEITNN		
VNMGMSII		
MASCOTS	STADIUM	SKATING
UMPIRES	GOLFING	UNIFORM

There are 4 puzzles to solve in order to determine the 4-digit code to escape. The bottom of each puzzle will give you a "secret word" based on your puzzle answers. Write the secret word on your Recording Sheet sheet for each puzzle.

Once all secret words have been recorded on your answer sheet, use the decoder to determine what NUMBER each letter is represented by based on the gray-shaded boxes. The final 4-digit code will be FOUR numbers in the order in which they appear on your answer sheet.

# MBBBBO OOBBB

Ho hum, it's another mundane day at [YOUR] Middle School, where the most exciting thing on the agenda is the cafeteria's mystery meat surprise. But hold onto your lunch trays because . As the bell rings for first period, instead of the usual chatter, there's an eerie silence. Suddenly, the calm is shattered by a blood-curdling scream echoing down the hallway. And just like that, [YOUR SCHOOL] becomes ground zero for an SVA: a Smelly Zombie Apocalypse.

Armed with only your wits and determination, you must navigate through the deserted hallways and abandoned classrooms, battling stink-o zombies along the way. Each room you pass through brings you one step closer to the antidote and one step further from becoming a zombie yourself.

In a stroke of good fortune, hidden beneath a false floor of the principal's office, you found a secured safe! There was just one problem, you have no idea what the lock combination is and the safe is welded to a steel beam, making it impossible to move. A series of ciphers and puzzles must be completed to get the lock combo.

There are only THIRTY MINUTES left before the zombies catch up! Your job is to solve the puzzles, determine the 4-digit code to the safe and get the antidote before you're turned into a stinky zombie yourself. The odorous fate of middle school rests in your hands.



### 

Make your class celebration unforgettable with our mini Middle School Zombie Outbreak Escape Room! Featuring 4 puzzle challenges that reveal a final secret code, this fun and engaging printable game will be a huge hit for kids ages 8–13. Whether you're planning a class themed party, a birthday celebration, a Guiding or Scouting badge, or just need some rainy-day activities for family game night, this game is perfect for you.

Looking for an escape room experience without all the fuss? Look no further! Our printable escape room is perfect for you. With no complicated shapes to cut out, no folding or taping required, our low-prep escape room allows you to experience the thrill of the escape room right away.

Our escape room game is designed to be easy to set up and play, with no props or complicated instructions required. Kids can complete the puzzles individually or in small groups, making it a great activity for classrooms, youth groups, or teambuilding exercises. With our escape room kit, you'll have everything you need to create an exciting adventure for your little ones from the comfort of your own home.

### WHAT'S INCLUDED IN THE INSTANT DOWNLOAD?

PDF game guide (8.5  $\times$  II)

4 puzzle challenges:

- Word Scramble
- Rebus Puzzle
- Polybius Square
- Atbash Alphabet

Recording sheets

Set up instructions

Hint cards

Frequently asked questions (FAQs)

Gameplay: 20-45 minutes

Ages: 8 - 13

Number of players: As many as you want!



## D B B B G T B O N S



You will need to print a BLANK WORD RECORDING SHEET (page 6) for EVERY person or team playing the game. This is the answer recording sheet for the individual puzzles. There are TWO Recording Sheets per page.

Print the GAME I WORD SCRAMBLE AND GAME 2 REBUS PUZZLE (page 4) and GAME 3 POLYBIUS SQUARE AND GAME 4 ATBASH ALPHABET (page 5) for each player, group or team. Kids WILL need to write on the puzzles in order to determine their answers. Save paper by partnering kids up. Some of the puzzles cannot be done visually, so each kid or team will need their own "set" printed.





Preview the package just in case you need to offer help or guidance. The kids MIGHT struggle the first time they see the puzzles...that's OK, that's the goal! Let them think it out for a bit, then offer them HINTS (pages 7 & 8). If they're still stuck, give them help, and only ANSWERS (pages 9-II) as a last resort.



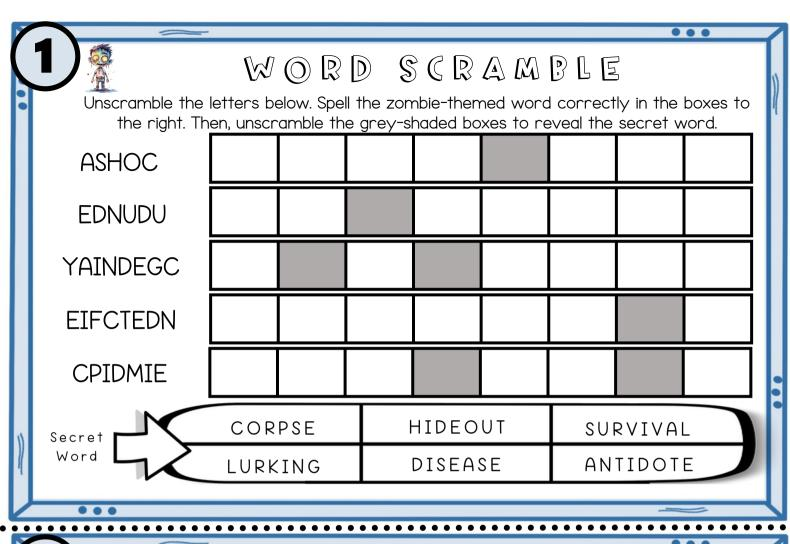
Once all four puzzles and answer recording sheets have been printed, read the "mission" out loud (page I) and review the directions. Next, let the fun begin! Set a timer for 30 minutes and see who can crack the code in the allotted time. Let kids know that they can complete the puzzles in ANY order. Just make sure they record their answers in the correct area.



### PRINTING THE GAME

Make sure you download the file to your computer FIRST, then print. Sometimes your computer opens the PDF in the default web browser (which makes black boxes appear around images when you print). It happens when trying to print from the preview URL when it opens in a new tab. Make sure you are using the latest version of Adobe Acrobat Reader (FREE) – rather than a preview application on Macs or web browsers.

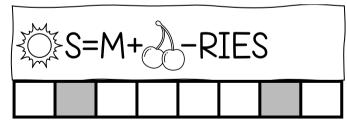
Grab Adobe here: <a href="https://get.adobe.com/reader/">https://get.adobe.com/reader/</a>



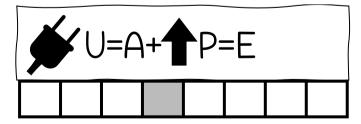


### REBUS PUZZLE

Use the images to determine the zombie words. Spell them correctly in the four boxes below. Then, unscramble the letters in the grey-shaded boxes to reveal your secret word.



F	) – F	<del>-</del> T+	<u></u>	-O	=



6	E	}+	)=N	1	

Secret	
Word	

SAVAGE	MORBID	ROTTING
GRUNGE	GHOUL	DECAY



### POLYPIUS SQUARE

Use the numbers to determine what letter each combination represents. If the box is blank, determine what letter is missing. HINT:



	•				
Start here	_	2	3	4	5
Ι	D	В	E		С
2	K		Ι	I/J	F
3		Р	N	0	М
4	Т	R		Q	S
5		Z	Χ	V	W

Eliminate I-4,3-1,4-5,3-3 I-3,3-1,I-4,I-4,3-1,2-4 words

Eliminate words that 3-2,4-1,4-5,3-1 1-1,4-3,3-4,2-1,2-2,3-1 5-1,4-3,3-3,5-4,4-3,3-3,4-1,3-3,1-4,5-4

QUARANTINE

INFESTED

HIDEOUT

BATTLE

CATASTROPHE

CHALLENGE



### ATBASH ALPHABET

Use the decoder below to determine the clues.

A=Z	D=W	G=T	J=Q	M=N	P=K	S=H	V=E	Y=B
B=Y	E=V	H=S	K=P	N=M	Q=J	T=G	W=D	Z=A
C=X	F=U	I=R	L=O	O=L	R=I	U=F	X=C	

TVG IRW LU DLIWH GSZG VMW RM VI

XILHH LUU DLIWH GSZG ZIV ZWQVXGREVH

TVG IRW LU DLIWH GSZG SZEV LMV HBOOZYOV

	TERROR	UNDEAD	VICIOUS
7/	OUTBREAK	CRAWLER	STALKER

# SECRET WORD RECORDER



Place your final answers to each puzzle in the boxes below. Then, use the grayshaded boxes to reveal the 4-digit combination. If the answer has more than one word, do NOT leave a space between words. The 4-digit combination will be revealed in the same order in which they appear on your answer grid.

-						
2						
3						
4						

D = 4

G = 5 M = 3 S = 6

4-DIGIT CODE

E = 9C = 8

N = 2

A = 3

K = O

P = 7W = 4





Place your final answers to each puzzle in the boxes below. Then, use the grayshaded boxes to reveal the 4-digit combination. If the answer has more than one word, do NOT leave a space between words. The 4-digit combination will be revealed in the same order in which they appear on your answer grid.

_						
2						
3						
4						

D = 4

G = 5 M = 3

S = 6

E = 9 N = 2

A = 3

C = 8F = I

K = 0

P = 7

W = 4

4-DIGIT CODE

# 

To solve a rebus, make sure to look at the word placement, size, and quantity. First, determine what the picture is. Then, follow the letter prompts eliminating, adding or replacing letters. The secret word will be one of the words at the bottom of the puzzle.





Step I: Determine the picture. In this case it is a dove. Step 2: Follow the letter prompts. This rebus tells us to replace the letter "D" with the letter "L". To solve, simply put the new letters together. The answer to this rebus is LOVE.

000000000000

Use the numbers to determine what letter each number combination represents. Notice the numbers are in pairs.

HINT: Start in the top left box. Go RIGHT first, then DOWN





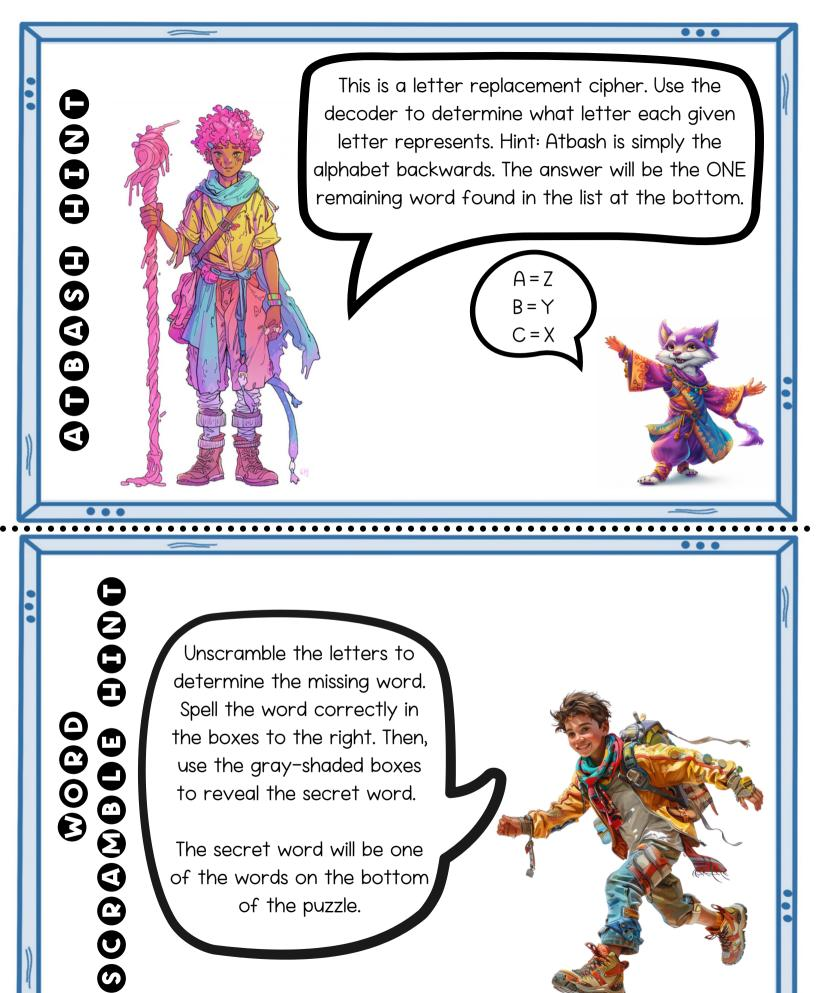
Find where the first and second number intersect on the grid to determine the letter.

If a letter is missing on the grid, use the alphabet to determine the missing letter. Each row has 5 consecutive letters in a random

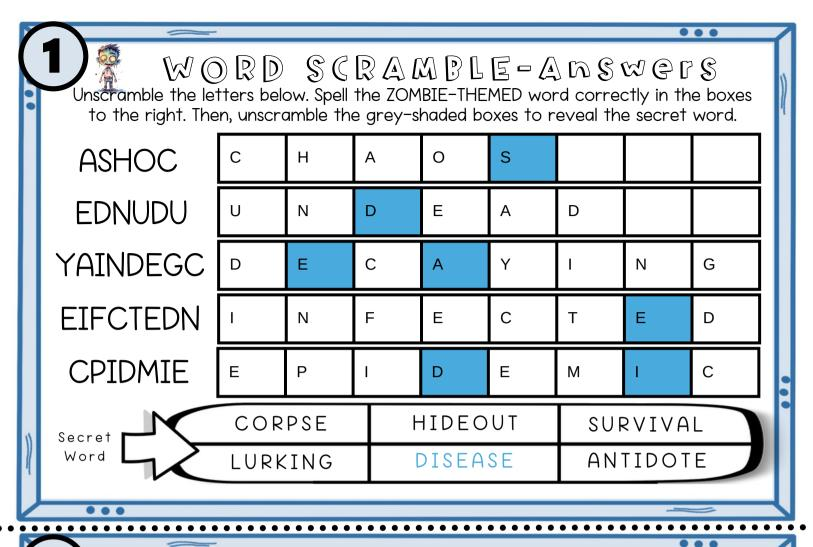
Example: 1 - 3 = L Go right I and down 3 order. Example: 2 - 4 = R

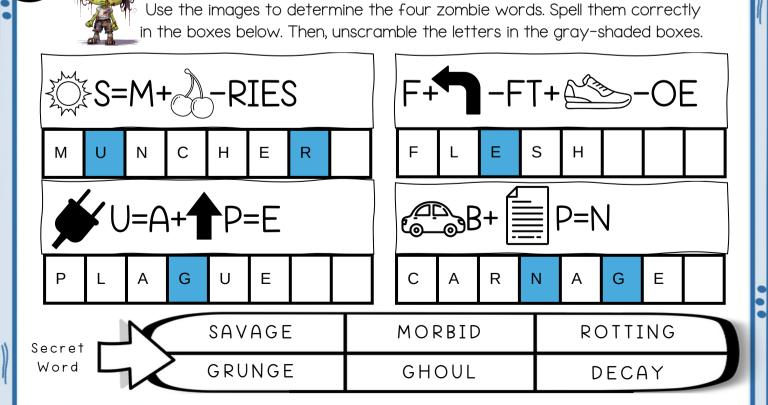
Go right 2 and down 4





of the puzzle.





REBUS PUZZLE-AMSWers



### POLYPIUS SQUARE-AMSWers

Use the numbers to determine what letter each combination represents. If the box is blank, determine what letter is missina. HINT:



Eliminate TEN LETTER words

Eliminate words that have double consonants.

The answer does not have three consequetive vowels.

QUARANTINE

Z

INFESTED

W

HIDFOUT

BATTLE

Χ

CATASTROPHE

CHALLENGE



5

### ATBASH ALPHABET-AMSWERS Use the decoder below to determine the clues.

A=Z	D=W	G=T	J=Q	M=N	P=K	S=H	V=E	Y=B
B=Y	E=V	H=S	K=P	N=M	Q=J	T=G	W=D	Z=A
C=X	F=U	I=R	L=O	O=L	R=I	U=F	X=C	

Get rid of words that end in ER

TVG IRW LU DLIWH GSZG VMW RM VI

Cross off words that are adjectives

XILHH LUU DLIWH GSZG ZIV ŽWQVXGREVH

Eliminate words with double consonants
TVG IRW LU DLIWH GSZG SZEV LMV HBOOZYOV.

TERROR	UNDEAD	VICIOUS
OUTBREAK	CRAWLER	STALKER

# SECRET WORD RECORDER

Place your final answers to each puzzle in the boxes below. Then, use the grayshaded boxes to reveal the 4-digit combination. If the answer has more than one word, do NOT leave a space between words. The 4-digit combination will be revealed in the same order in which they appear on your answer grid.

I	D	I	S	Е	Α	S	E			
2	G	R	U	N	G	E				
3	1	N	F	Е	S	Т	E	D		
4	0	U	Т	В	R	E	А	K		

D = 4G = 5

K = O

M = 3

K=I

C = 8F = Q

F = I

T = 2P = 7 S=6 A=3 4-DIGIT CODE = WIN

# PUZZLE ANSWERS

### PUZZLE I

CHAOS

**UNDEAD** 

**DECAYING** 

**INFECTED** 

**EPIDEMIC** 

FINAL WORD: DISEASE

### PUZZLE 2

. . .

**MUNCHER** 

**FLESH** 

**PLAGUE** 

**CARNAGE** 

FINAL WORD: GRUNGE

Eliminate ten letter words. (CATASTROPHE, QUARANTINE) Eliminate words that have double consonants.

(BATTLE, CHALLENGE)

The answer does not have three consequetive vowels. (HIDEOUT)

FINAL WORD: INFESTED

### PU771 F 4

Get rid of words that end in ER (CRAWLER, STALKER)

Eliminate words with double consonants (TERROR)

Cross off words that are adjectives (UNDEAD, VICIOUS) FINAL WORD: OUTBREAK

# GBBOOBOOD ASSED OUBSTOODS

### HOW LONG DOES THIS ACTIVITY TAKE TO COMPLETE?

It really depends on a lot of things. Estimated completion time is 20–40 minutes minutes but it's based on the kids' puzzle skills, group size, and age. We recommend ages 8–12.

### HOW MANY KIDS CAN PLAY AT ONCE?

Kids can play individually, with friends, or in large groups. There really is no limit to the number of players.

### WHAT IF THE KIDS GET STUCK ON ONE OF THE PUZZLES?

First off, let them think for a bit! This is where critical thinking skills come in. If they get stuck, you can give them a small hint from your colourful teen "guides" to guide them (pages 7&8). It is advised that you preview the puzzles first, so you understand how to complete them.

### WHERE DO KIDS START?

Kids can start on any puzzles and complete the puzzles in ANY order!

### HOW DO YOU KNOW IF THEIR ANSWERS ARE CORRECT?

There is an answer key provided in the PDF.

### HOW DO I SET UP THE ACTIVITY?

Just print, cut in half and play! Everything you need is included in your download. You don't need locks, envelopes, or special equipment. You can hang or hide the puzzles or just spread them out on a table.

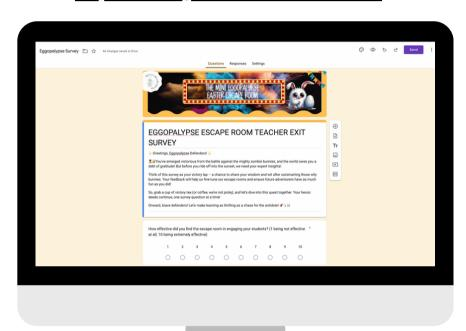
### DO I HAVE TO PRINT OUT THE GAME MATERIALS FOR EVERY KID?

Yes and no. Each player or "team" will need their own "set" of puzzles so that they can write on the pages.

# Whotos Next?

You've emerged victorious from the battle against the mighty zombie bunnies, and the world owes you a debt of gratitude! But before you ride off into the sunset, we need your expert insights! It will take you 30 seconds to complete the survey, and your answers will help me improve future escape rooms.

### https://forms.gle/AtmsQExow3CEztUP7



Ready to turn your classroom into an adventure zone? % Join us on our quest to make learning ridiculously fun!  $\succeq$  Like, share, and follow us for a escapades and educational escapades!

If you're itching for a curriculum-themed escape room, <u>send me an email!</u>

I'm here to make learning so exciting, your students will think they've stumbled into a time warp! 
Let's make education an epic journey!

Until next time, Jenn

# TERMS OF USE

Copyright ©TROUT LAKE CREATIONS 2024. All rights reserved. This product is to be used by the original downloader only. No part of this document may be reproduced, distributed, sold or transmitted in any form or by any means, without the prior written permission of the copyright holder. This product may not be distributed or displayed digitally for public view. Failure to comply is a copyright infringement and a violation of the Digital Millennium Copyright Act (DMCA). Clipart and elements found in this product are copyrighted and cannot be extracted and used outside of this file without permission or license. PERSONAL USE ONLY. All pages in this download are copyrighted. You may not create anything to share or sell based on this download.

### YOU MAY

- Use the resource for personal use only.
- Print and make copies of downloadable resources as necessary for your party.
- Share my cover page on social media as long as you include the product link for my store.

### YOU MAY NOT

- Change or alter the product in any way aside from omitting pages you do not want to use.
- Share this download with other people, friends, colleagues, family, for their own usage, etc. Additional licenses can be purchased at a lower rate.
- Create anything to share or sell, in part or in whole, based on this download, including for your own commercial gain.
- Upload this resource to websites, applications, shared drives or other sites or services that enables access by anyone other than you.